





MBR230HW SURFACE MOUNT SCHOTTKY BARRIER DIODE



Features

- Low Turn-on Voltage
- Fast Switching
- PN Junction Guard Ring Transient and ESD Protection
- Designed for Surface Mount Application
- Plastic Material —UL Recognition Flammability Classification 94V-O
- Green Products in Compliance with the ROHS Directive
- This is a Pb Free Device
- All SMC parts are traceable to the wafer lot
- · Additional testing can be offered upon request

Circuit Diagram



Mechanical Data

- Case: SOD-123, Molded Plastic
- Terminals: Plated Leads Solderable per MIL-STD-202,

Method 208

Polarity: Cathode BandWeight: 0.01 grams(approx)

Maximum Ratings and Electrical Characteristics @T_A=25°C unless otherwise specified

Characteristic	Symbol	Value	Unit
Peak Repetitive Reverse Voltage Working Peak Reverse Voltage DC Blocking Voltage	V _{RRM} V _{RWM} V _R	30	V
Average Rectified Forward Current @T _L = 105°C	Io	2	А
Peak Repetitive Forward Current (at rated V_R , square wave, 100kHz, T_L =95°C)	I _{FRM}	4.0	А
Non-Repetitive Peak Surge Current (Surge Applied at Rated Load Conditions Half-wave, Single Phase, 60 Hz)	I _{FSM}	40	А
Operating Junction Temperature Range	T _J	-55 to +125	°C
Storage Temperature Range	T _{STG}	-55 to +125	°C
Voltage Rate of Change (rated V _R , T _J =25°C)	dv/dt	10000	V/µs

Characteristic	Symbol	Тур.	Max.	Units
Forward Voltage $@I_F = 1A, T_A = 25^{\circ}C$ $@I_F = 2A, T_A = 25^{\circ}C$	V _{FM}	0.39 0.45	0.43 0.50	V
Peak Reverse Current	I _{RM}	0.05 15	1.0 25	mA
Junction Capacitance (Note 1)	Cj	110	200	pF

Note: 1. Valid provided that terminals are kept at ambient temperature.

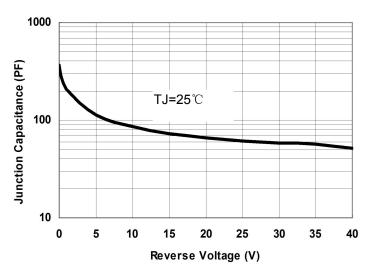
- China Germany Korea Singapore United States
 - http://www.smc-diodes.com
 sales@ smc-diodes.com







Ratings and Characteristics Curves



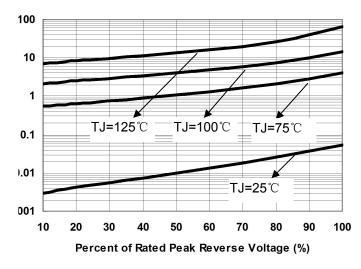


Fig.1-Typical Junction Capacitance

Fig.2-Typical Reverse Characteristics

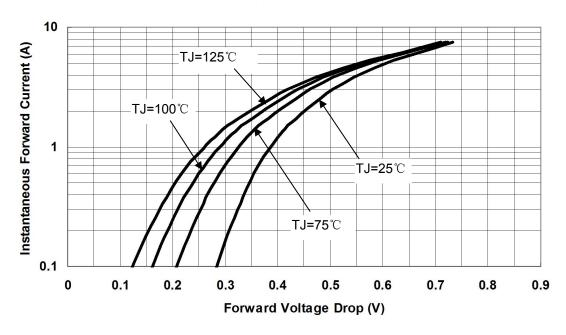


Fig.3-Typical Forward Voltage Drop Characteristics

[•] China - Germany - Korea - Singapore - United States •

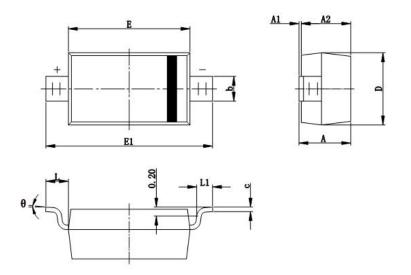
http://www.smc-diodes.com - sales@ smc-diodes.com •







Mechanical Dimensions SOD-123



OVMDOL	Millimeters		Inches	
SYMBOL	MIN.	MAX.	MIN.	MAX.
Α	1.050	1.250	0.041	0.049
A1	0.000	0.100	0.000	0.004
A2	1.050	1.150	0.041	0.045
b	0.450	0.650	0.018	0.026
С	0.080	0.150	0.003	0.006
D	1.500	1.700	0.059	0.067
Е	2.600	2.800	0.102	0.110
E1	3.550	3.850	0.140	0.152
L	0.500	REF.	0.020	REF.
L1	0.250	0.450	0.010	0.018
θ	0°	8°	0°	8°

Ordering Information

Device	Package	Shipping
MBR230HW	SOD-123 (Pb-Free)	3000pcs / reel

For information on tape and reel specifications, including part orientation and tape sizes, please refer to our tape and reel packaging specification.

Marking Diagram

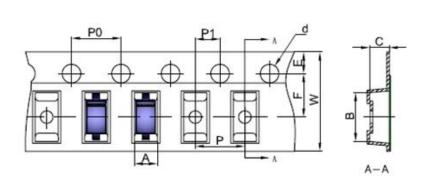


Where X is Date Code

L23 = Part Name

MBR230HW

Carrier Tape Specification SOD-123



SYMBOL	Millimeters		
STIVIBUL	Min.	Max.	
Α	1.80	1.90	
В	3.89	3.99	
С	1.52	1.62	
d	1.45	1.65	
Е	1.65	1.85	
F	3.40	3.60	
Р	3.90	4.10	
P0	3.90	4.10	
P1	1.90	2.10	
W	7.90	8.30	

- China Germany Korea Singapore United States
 - http://www.smc-diodes.com sales@ smc-diodes.com •







DISCLAIMER:

- 1- The information given herein, including the specifications and dimensions, is subject to change without prior notice to improve product characteristics. Before ordering, purchasers are advised to contact the SMC Sangdest Microelectronics (Nanjing) Co., Ltd sales department for the latest version of the datasheet(s).
- 2- In cases where extremely high reliability is required (such as use in nuclear power control, aerospace and aviation, traffic equipment, medical equipment, and safety equipment), safety should be ensured by using semiconductor devices that feature assured safety or by means of users' fail-safe precautions or other arrangement.
- 3- In no event shall SMC Sangdest Microelectronics (Nanjing) Co., Ltd be liable for any damages that may result from an accident or any other cause during operation of the user's units according to the datasheet(s). SMC Sangdest Microelectronics (Nanjing) Co., Ltd assumes no responsibility for any intellectual property claims or any other problems that may result from applications of information, products or circuits described in the datasheets.
- 4- In no event shall SMC Sangdest Microelectronics (Nanjing) Co., Ltd be liable for any failure in a semiconductor device or any secondary damage resulting from use at a value exceeding the absolute maximum rating.
- 5- No license is granted by the datasheet(s) under any patents or other rights of any third party or SMC Sangdest Microelectronics (Nanjing) Co., Ltd.
- 6- The datasheet(s) may not be reproduced or duplicated, in any form, in whole or part, without the expressed written permission of SMC Sangdest Microelectronics (Nanjing) Co., Ltd.
- 7- The products (technologies) described in the datasheet(s) are not to be provided to any party whose purpose in their application will hinder maintenance of international peace and safety nor are they to be applied to that purpose by their direct purchasers or any third party. When exporting these products (technologies), the necessary procedures are to be taken in accordance with related laws and regulations..